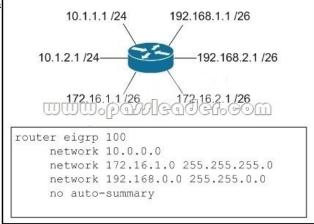
[New Exam Dumps Learning PassLeader Free 727q 400-101 Exam Questions To Pass Exam with Great Ease

Passed 400-101 exam with the best PassLeader 400-101 exam dumps now! PassLeader are supplying the latest 727q 400-101 vce and pdf exam dumps covering all the new questions and answers, it is 100 percent pass ensure for 400-101 exam. PassLeader offer PDF and VCE format exam dumps, and free version VCE player is also available. Visit passleader.com now and download the 100 percent passing guarantee 727q 400-101 braindumps to achieve your new 400-101 certification easily! keywords: 400-101 exam dumps,727q 400-101 exam questions,400-101 pdf dumps,400-101 vce dumps,727q 400-101 braindumps,400-101 study guide,CCIE Routing and Switching Written Exam, v5.0 Why Not Try PassLeader New Premium 400-101 Exam Dumps?



NEW QUESTION 620Which EIGRP packet types are sent as unicast packets? A. hello, update, queryB. query, SIA query, replyC. SIA query, reply, ACKD. query, SIA query, SIA reply Answer: C NEW QUESTION 621What is a reason for an EIGRP router to send an SIA reply to a peer? A. to respond to an SIA query with the alternative path requestedB. to respond to a query reporting that the prefix has gone stuck-in-activeC. to respond to an SIA query that the router is still waiting on replies from its peersD. to respond to a reply reporting that the prefix has gone stuck-in-active Answer: C NEW QUESTION 622Refer to the

exhibit. Which prefixes will appear in the EIGRP topology table



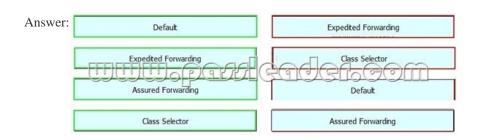
A. 10.0.0.0/8, 172.16.1.0/24, 192.168.0.0/16B. 10.1.1.0/24, 10.1.2.0/24, 172.16.1.0/26, 192.168.1.0/26, 192.168.2.0/26C. 10.1.1.0/24, 10.1.2.0/24, 172.16.1.0/26, 172.16.2.0/26, 192.168.1.0/26, 192.168.2.0/26D. 10.1.1.1/24, 10.1.2.1/24, 172.16.1.1/26, 172, 192.168.1.1/26, 192.168.2.1/26 Answer: B NEW QUESTION 623What is the most common use for route tagging in EIGRP? A. to determine the route source for management purposesB. to change the metric of a prefixC. to filter routes in order to prevent routing loopsD. to modify path selection for certain classes of traffic Answer: C NEW QUESTION 624Refer to the exhibit. Which statement is true?

Multicast Routing Table
Flags: D - Dense, S - Sparse, B - Bidir Group, s - SSM Group,
C - Connected, L - Local, I - Received Source Specific Host Report,
P - Pruned, R - RP-bit set, F - Register flag, T - SPT-bit set,
J - Join SPT
Timers: Uptime/Expires
Interface state: Interface, State
(*, FF7E:200:2A02:B111:FC02:1:11FF:11EE), 00:00:35/never, RP
2A02:B111:FC02:1::1, flags: SCLJ
Incoming interface: Null
RPF nbr: ::
Immediate Outgoing interface list:
Ethernet2/0, Forward, 00:00:35/never WWW.papel@al@h.com

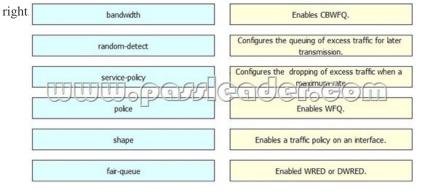
A. The output shows an IPv6 multicast address with link-local scope.B. The output shows an IPv6 multicast address that is used

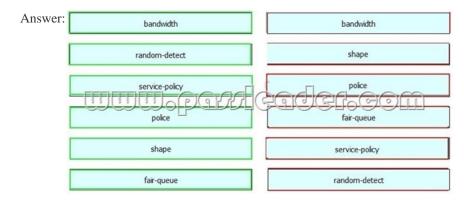
for unique local sources only.C. The output shows an IPv6 multicast address that can be used for BIDIR-PIM only.D. The output shows an IPv6 multicast address with embedded RP. Answer: D NEW QUESTION 625Which two statements about the max-age time in IS-IS are true? (Choose two.) A. The IS-IS max-age time is 20 minutes by default.B. The IS-IS max-age time is 60 minutes by default.C. The IS-IS max-age time increments from zero to max-age.D. The IS-IS max-age time decrements from max-age to zero. Answer: AD NEW QUESTION 626Which two statements about the default behavior of IS-IS are true? (Choose two.) A. The default IS-IS router type is L1/L2.B. The default IS-IS metric type is wide.C. The default IS-IS interface circuit type is L1/L2.D. By default, two IS-IS routers must use the same hello interval and hold timer in order to become neighbors. Answer: AC NEW QUESTION 627Which two statements about BPDU guard are true? (Choose two.) A. The global configuration command spanning-tree portfast bpduguard default shuts down interfaces that are in the PortFast-operational state when a BPDU is received on that port.B. The interface configuration command spanning-tree portfast bpduguard enable shuts down only interfaces with PortFast enabled when a BPDU is received.C. BPDU guard can be used to prevent an access port from participating in the spanning tree in the service provider environment.D. BPDU guard can be used to prevent an access port from participating in the spanning tree in the service provider environment.D. BPDU guard can be used to prevent an access port from participating in the spanning tree in the service provider environment.D. BPDU guard can be used to prevent an access port from participating in the spanning tree in the service provider environment.D. BPDU guard can be used to prevent an access port from participating in the spanning tree in the service provider environment.D. BPDU guard can be used to prevent an invalid BPDU from propagating throughout the network. Answer: AC NEW QUESTION 725Drag a





NEW QUESTION 726Drag and Drop QuestionDrag and drop each policy command on the left to the function it performs on the





NEW QUESTION 727Which topology allows the split-horizon rule to be safely disabled when using EIGRP? A. full meshB.

Price: \$199.99

partial meshC. hub and spokeD. ring Answer: C



Price: \$99.99

on Code -- CELEB

Price: \$199.99

http://www.passleader.com/400-101.html