

## Pass The 220-801 Exam Try Passleader New 220-801 VCE Dumps And PDF Dumps

Updated 9 Simulator Questions from Full Version QUESTION 1 Which of the following expansion cards would MOST likely have the requirements of utilizing a direct auxiliary 6-pin power plug to operate properly? A. PCI Express RAID card B. PCI Express video card C. PCI Express FireWire card D. PCI Express LAN cardAnswer: B QUESTION 2 Which of the following panel types would allow for the THINNEST possible display monitor? A. LED B. CRT

the appropriate token next to each graphic.



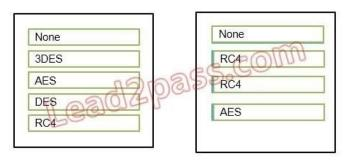
Answer:



QUESTION 4 A technician is tasked with selecting components to build a computer that will be used for computer aided drafting and computer aided modeling. Which of the following components are the BEST choices? (Select TWO). A. Triple channel memory B. MIDI sound card C. Socket 1156 motherboard D. Onboard graphics E. Socket 1366 CPU Answer: AE QUESTION 5 Which of the following devices transmits data to all ports regardless of final destination? A. B. Router C. Switch D. Hub Answer: D Pass The 220-801 Exam Try Passleader New 220-801 VCE Dumps And PDF Dumps http://www.passleader.com/220-801.html] QUESTION 6 Drag and Drop Questions Identify which encryption types belong to which wireless security protocols.


None 3DES AFS DES RC4

Answer:



QUESTION 7 Video editing workstations require the fastest hard drive access times with large storage capacity. Which of the following hard disk setups would be MOST ideal for the described computer? A. Two 500 GB SATA2 hard drives used in a JBOD array B. Two 500 GB SATA2 hard drives in a hardware RAID 0 C. Two 500 GB SATA2 hard drives in a hardware RAID 1 D. Two 500 GB SATA2 The PCs will be used for Point of Sales transactions and everything will be password protected or disabled. Which of the following is the BEST way to disable the DVD-RW drives? A. #160; The Registry B. Device Manager C. Disk Management D. The BIOS Answer: D QUESTION 9 Which of the following connector types uses a single RCA style connector? A. DVI B. VGA C. RGB D. Composite video Answer: D QUESTION 10 Which of the following is an example of a Class A IP address? A. #160; #1 C. 192.168.17.3 D. 254.200.53.5 Answer: A QUESTION 11 Joe, a customer, states that since the new firewall has been installed, he has not been able to send email. Which of the following ports on the firewall should be checked? A. 21 B. 25 C. #160; 110 D. 443 Answer: B QUESTION 12 When installing additional RAM for a laptop, which of the following would MOST likely be used? A. PC card B. SODIMM C. D. PCMCIA Answer: B QUESTION 13 A technician is trying to install a printer driver from a manufacturer's website, but is getting an incompatibility error. This can be caused by: A. a malfunctioning printer. B. drivers designed for a different OS. C. a bad printer cable. D. 32-bit drivers on a 64-bit system. Answer: B QUESTION 14 Drag and Drop Questions

Match up parts for a Home Theater PC, Thick Client PC and Gaming PC.



Answers: Please See Answers from Our Full Version QUESTION 15 Which of the following is the only place where initial boot settings can be configured? A. &#16